

Corporate Social ResponsibilityData and targets 2008



Products and services

Automotive









At home









About the data

The sustainability data for 2008 update the reporting on ecological, social, and financial data for the Bosch Group published in the 2007/2008 "Corporate Social Responsibility" report. The relevant key data for each of the past three years have been presented in order to highlight development trends. The data section is based on information from over 300 companies in the Bosch Group, in more than 60 countries around the world. Interactive and user-friendly graphics allow the key ecological and social data to be accessed on the internet.

► Interactive charts can be accessed at csr.bosch.com/charts

Industry and trade













Environmental data

Since 2007, the environmental reporting of the Bosch Group has been extended by 15 locations, and now encompasses 313 manufacturing and engineering locations. At 91.1 percent, the percentage of associates covered by reporting has remained practically unchanged. In most of the environmental indicators, which are grouped according to the three major regions Europe, the Americas, and Asia Pacific, we have recorded improvements at the locations previously included in reporting. Year on year, company

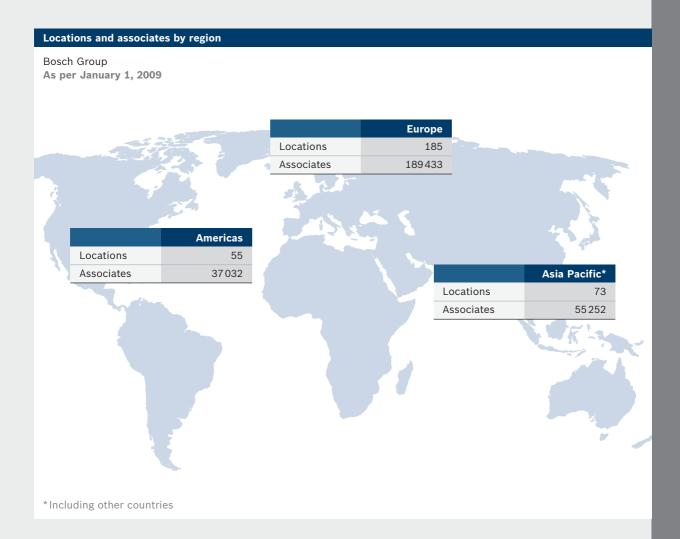
sales fell by 2.6 percent, and headcount rose by 3.9 percent. Companies in which Bosch holds a stake of 50 percent or less have not been included in the data recorded here. Most importantly, these include BSH Bosch und Siemens Hausgeräte GmbH, ZF Lenksysteme GmbH, and ZVCC Zexel Valeo Climate Control SA.

Material and energy flows

	2008	2007		Share 2008	
	Worldwide	Worldwide	Europe	Americas	Asia Pacific
Worldwide sales (millions of euros)	45127	46320	66%	17%	17%
Total associates	281717	271 265	67%	20%	13%
INPUT					
Energy consumption (GWh)	6255.1	6246.3	67%	15%	18%
Electricity	4406.4	4422.9	65%	18%	17%
Natural gas	1231.0	1207.8	80%	12%	8%
Heating oil	195.7	195.7	29%	0%	71%
District heat	191.0	188.8	62%	0%	38%
Coke, coal	148.0	152.6	94%	0%	6 %
Other	83.0	78.5	36%	9%	55%
Water consumption (millions of m³)	16.9	17.4	61%	16%	23%
From public supply	10.0	9.9	55%	13%	32%
From own sources	6.9	7.5	70%	20%	10%
OUTPUT					
Atmospheric emissions (t)*					
CO ₂	2759558	2738739	64%	14%	22%
CO	2278	2 2 6 8	42%	35 %	23%
NO _x (as NO ₂)	6014	5875	36%	15%	49%
SO ₂	9362	9272	54%	19%	27%
VOC	1189	1282	48%	18%	34%
CH ₄	125	122	34%	29%	37%
Dust	1300	1265	31%	6%	63 %
Wastewater (millions of m³)	13.8	13.9	64%	16%	20%
Domestic wastewater	5.5	5.2	57%	14%	29%
Untreated process wastewater	5.9	6.5	76%	18%	6 %
Treated process wastewater	2.4	2.2	49%	14%	37%
Waste (thousands of metric tons)	548.7	624.5	70%	17%	13%
Waste for recycling	406.5	416.8	71%	19%	10%
Waste for disposal	98.0	104.6	63%	16%	21%
Demolition waste	44.2	103.1	75%	8%	17%

^{*} direct and indirect

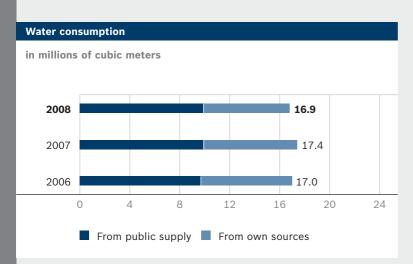
Since 2003, Bosch has recorded the environmental data and targets of its companies and locations world-wide in an IT-based environmental information system, which is also used when performing internal audits. As a result of renewed improvements in recording methods, the data for 2006 and 2007 have been adjusted. All environmental indicators are included in environmental controlling, which uses an assessment system to track and analyze the development of various indicators down to the individual location level.



Energy consumption in gigawatt hours 2008 6255.1 2007 6246.3 2006 6024.7 0 1400 2800 4200 5600 7000 8400 ■ Electricity ■ Natural gas Heating oil ■ District heat ■ Coke, coal Other

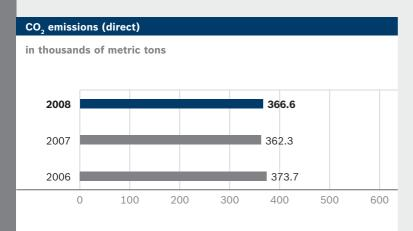
Energy consumption

Overall energy consumption comprises electricity, natural gas, heating oil, district heat, coal, coke, and other energy sources. The energy we generate ourselves from renewable resources comes to some ten gigawatt hours (GWh). Despite the inclusion of 15 locations previously not included in consolidation, total energy consumption was almost constant in 2008 at 6255.1 GWh. The portion of total energy consumption accounted for by electricity fell by 0.4 percent to 70.4 percent, while the figure for natural gas was 19.7 percent.



Water consumption

Total water consumption fell by 2.9 percent to 16.9 million cubic meters. The share of freshwater remained unchanged, while the share of water from our own sources fell slightly year on year. At 40.8 percent, the share of total water consumption from our own sources is significantly below the share of freshwater from public supply. Recycling systems have been set up at many locations to promote efficient use of this precious resource.



CO, emissions from heat use

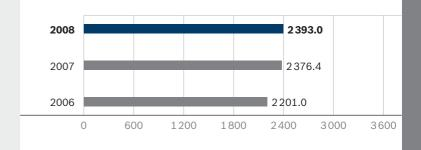
The main sources of heat used at Bosch are natural gas (70%), district heat (11%), heating oil (11%), and coke/coal (8%). Total demand for heat at the locations rose by 1.2 percent from 2007. As a result, direct emissions also increased, by 1.2 percent. The emissions that arise as a result of the generation of district heat are not taken into account when calculating direct CO_2 emissions, as they do not originate at Bosch. Bosch is involved in European emissions trading at just three of its locations.

${\rm CO_2}$ emissions from electricity and district heat

Total demand for electricity at the locations fell by 0.4 percent from 2007. In 2008, the share of indirect emissions in total emissions was 86.7 percent.

CO, emissions (indirect)

in thousands of metric tons

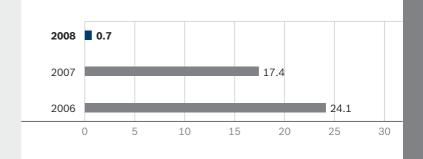


Use of chlorinated hydrocarbons

Since 2005, Bosch has been working to avoid the use of chlorinated hydrocarbons (CHCs) worldwide. The significant reduction in 2008 is mainly due to the sale of the Beni Khalled plant in Tunisia. In 2008, CHCs were used only at our locations in Changzhou, China, and Nonantola, Italy. Consumption came to 0.7 metric tons. In the meantime, their use has also been discontinued at these locations.

Chlorinated hydrocarbons

in metric tons

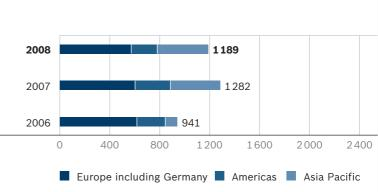


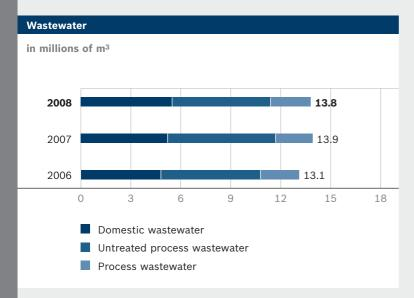
Volatile organic compounds

Volatile organic compounds (VOCs) are primarily emitted during the coating and cleaning of metal parts. It is our goal to reduce the evaporation of these substances through substitution or at least effective encapsulation. For this reason, many coating methods at Bosch locations have been switched to water-based solutions or powder coating. In addition, we frequently use water for cleaning instead of organic solvents. This means we were able to achieve a 7.4 percent year-on-year reduction in VOC emissions in 2008.

Volatile organic compounds

in metric tons





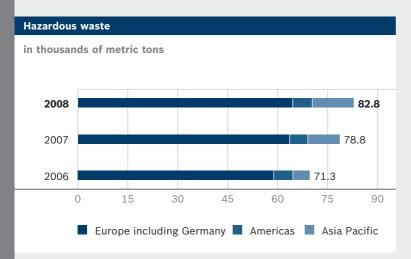
Quantity of wastewater

Wastewater includes wastewater from sanitary facilities, and treated and untreated process wastewater. Any actions that help us to use water efficiently also translate directly into lower quantities of wastewater. Water-saving measures and recycling schemes helped to reduce the quantity of wastewater by 0.7 percent.



Quantity of waste

The total quantity of waste includes three categories: waste for recycling, waste for disposal, and demolition waste. In 2008, the total quantity of waste was 548 700 metric tons, which represents a year-on-year decrease of 12.1 percent. Demolition waste made up most of this reduction, since there was a decline in building activities in 2008. The percentage of waste recycled (without demolition waste) rose from 79.9 percent to 80.6 percent. Last year, most of the demolition waste was created at the Bangalore location in India and at the Nuremberg and Bamberg locations in Germany.

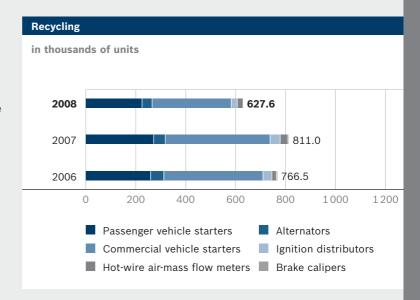


Hazardous waste

In 2008, the quantity of hazardous waste rose by 5.1 percent to 82 800 metric tons. The proportion of hazardous waste rose from 12.6 to 15.1 percent of total waste. Most of this hazardous waste is in the form of sludge, emulsion, oil, or dust. We either recycle this or arrange for its disposal.

Recycling

In 2008, our Göttingen (Germany) location remanufactured roughly 628000 used automobile components. Starters and alternators account for the greatest share of these components. After intensive testing, the remanufactured parts are given the "eXchange" brand seal, which is equivalent to the comprehensive guarantee for brand new parts.



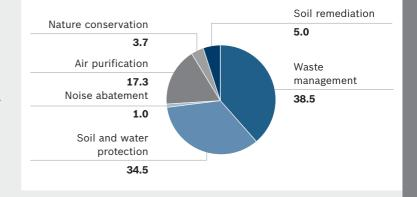
Environmental protection costs and investment

In 2008, ongoing expenditure in environmental protection in the Bosch Group came to some 100.8 million euros. At 73.0 percent, most of this expenditure went into waste management and soil and water protection.

Production-related investments came to some 21.9 million euros. At 78.5 percent, most of this investment went into soil and water protection, as well as air purification.

Ongoing expenditure by field of activity

2008 total: 100.8 million euros percentage figures

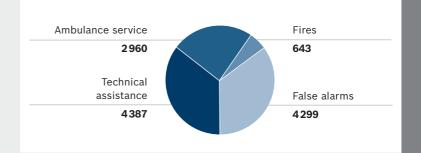


Fire protection and emergency control

With a total of 12289 deployments, Bosch emergency services were called upon fewer times in 2008 than in 2007 (12875 deployments). The number of fires rose by 1.6 percent to 643. Requests for technical assistance (4387 calls) were the most frequent reason for calls to the fire service. They were called out on false alarms 4299 times

Fire and rescue operations

Total operations 2008: 12289 number



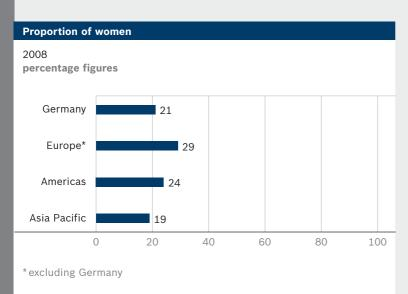
Social data

In 2005, Bosch began worldwide reporting of social data. The data recorded outside Germany cover roughly three-quarters of the workforce. The social data for Germany have been systematically and completely recorded for several years.

Employment Bosch Group 2008 281717 2007 271 265 2006 261 291 0 50 000 100 000 150 000 200 000 250 000 300 000

Employment

In 2008, the Bosch Group employed over 281700 associates in more than 60 countries, roughly 10500 more than in the previous year. 167400 associates are employed at locations outside Germany. This increase resulted solely from the many company acquisitions we made. In our established businesses, headcount increased again in Asia Pacific and – even if only slightly – in Europe, though it fell in the Americas in equal measure, primarily as a result of the difficult economic situation in North America. Headcount remained stable in Germany.

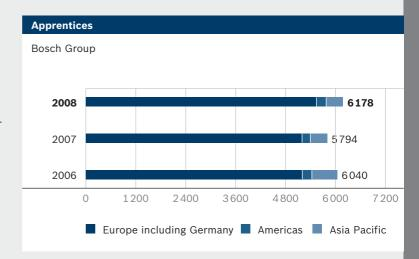


Proportion of women

The proportion of women associates worldwide is around 23 percent. Europe without Germany has the highest proportion of women, at 29 percent, while in Asia Pacific the figure is roughly 19 percent. Since the mid-1990s, the board of management has actively supported equal opportunities for women. Women make up seven percent of our associates in management positions. In other words, the share of women in management positions has more than doubled in the past ten years.

Training

Worldwide, Bosch offers apprenticeships to more than 6000 young people, which means that it trains in excess of its own requirements. At the locations outside Germany too, for example in Brazil and the U.S., Bosch has established a training system in line with the highly regarded German dual training system, which combines the acquisition of theory with on-the-job practice. Many apprentices take advantage of the opportunity to take part in our international exchange scheme.

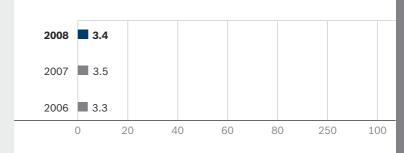


Part-time models

As well as working time models such as flextime, flexible shift work, or telework, Bosch offers its associates the opportunity to work on a part-time basis. This is open to the majority of associates in the Americas and Europe. In Germany, as many as 6.5 percent of our associates take advantage of this opportunity.



Bosch Group percentage figures

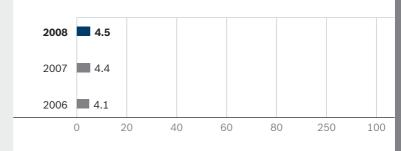


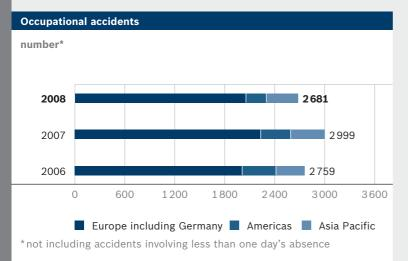
Days lost through sickness

During the period under review, the percentage of days lost through sickness in the Bosch Group in Germany stood at 4.5 percent. Bosch implements many measures to protect the health of its associates worldwide.

Days lost through sickness

Bosch Group in Germany percentage figures

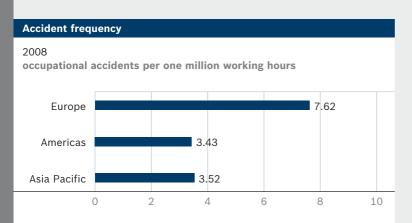




Occupational safety

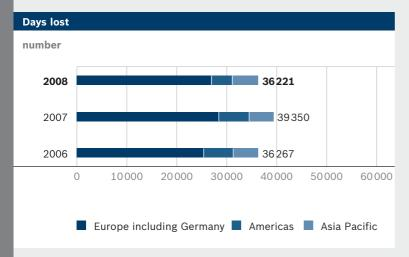
The number of occupational accidents causing more than one day of absence fell by 318 – from 2999 in 2007 to 2681 in 2008. There was one fatal accident in 2008.

In 2007, we began the introduction of a new occupational safety management system. This makes us one of the forerunners in the global implementation of the OHSAS 18001 standard.



Accident frequency rate

The accident frequency rate declined significantly in Europe and the Americas. In Europe, it sank by 0.93 percentage points, and by 1.67 percentage points in the Americas. In contrast, the accident frequency rate in Asia Pacific rose by 0.11 percentage points year-on-year.

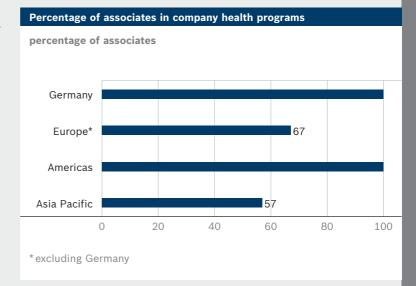


Working days lost

Apart from occupational accidents, the number of days lost as a result of accidents also decreased, and stood at 36221 in 2008. This was a year-on-year decrease of 8.0 percent.

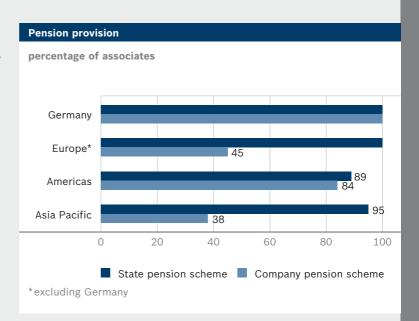
Health management

Our associates at all locations receive training in health protection and in first aid in the event of emergencies. At our locations in Asia in particular, these measures have been intensified in the past few years. Many of our locations have site doctors and their own ambulances, and strategies to minimize exposure to hazardous substances.



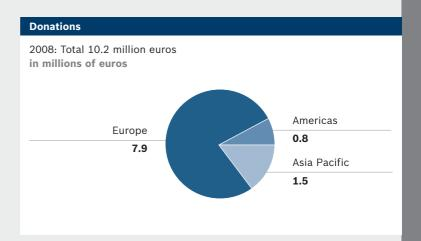
Pension provision

The Bosch Group has continued to develop its company pension scheme for its approximately 114000 associates in Germany. At the beginning of 2006, the former Capital Benefit Plan and the Bosch pension fund were merged to form the Bosch pension scheme. At a minimum, a state or a company pension is provided for Bosch associates worldwide.



Donations

Bosch companies and locations are committed to helping out in emergency situations both in their immediate environment and beyond national borders. They also support cultural events, education, and ecological activities, either financially or by making donations in kind.



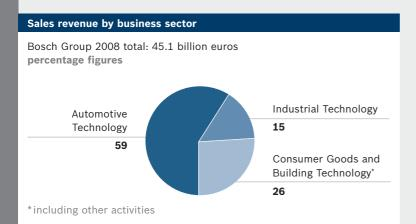
Financial data

Since fiscal 2005, the financial data for the Bosch Group have been reported in accordance with International Financial Reporting Standards (IFRS).

Sales revenue in millions of euros 2008 2007 45127 2007 46320 2006 43684 0 9000 18000 27000 36000 45000 54000

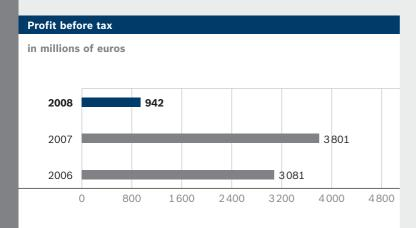
Economic growth

At 45.1 billion euros, sales revenue in 2008 was down 2.6 percent year on year. Roughly 74 percent of these sales were generated outside Germany. The biggest share of sales was derived from Europe, accounting for 66 percent, while the Americas and Asia Pacific each contributed 17 percent.



Sales revenue by business sector

We remained the world's largest automotive supplier. In the Automotive Technology business sector, we recorded sales of 26.5 billion euros. With Consumer Goods and Building Technology, we generated sales of 11.9 billion euros. Industrial Technology recorded the strongest growth in 2008, increasing its sales by roughly 13 percent to 6.7 billion euros.

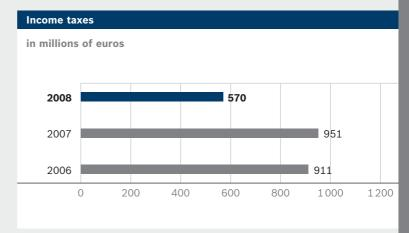


Profit before tax

The Bosch Group's result before taxes (EBIT) was 0.9 billion euros in 2008, compared with 3.8 billion euros in the previous year. This was equivalent to a pre-tax return on sales of 2.1 percent, which means that we fell short our target return.

Taxes and subsidies

Income taxes comprise the taxes actually paid or owed in the individual countries plus those deferred taxes that reflect future tax obligations and tax benefits. In 2008, Bosch received state subsidies of 18.7 million euros.

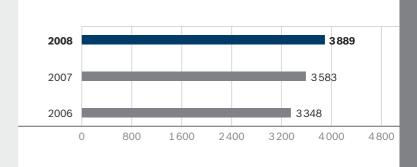


Investment in research and development

During the past year, we invested a total of 3.9 billion euros or 8.6 percent of sales in research and development. Once again, this was an increase on the previous year.

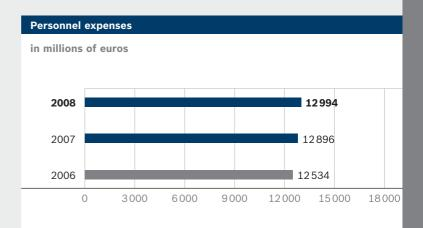
Investment in research and development

in millions of euros



Personnel expenses

Personnel expenses comprise wages and salaries and expenditure on social security and pension provision.



Sustainability program

Target	Date	Remarks	Status
Management system			
Implementation of environmental man-	ongoing	Of our 313 locations worldwide, 251 have now	adjusted
agement system to ISO 14001		been certified to ISO 14001. At the locations, the	
		environmental management systems are reviewed	
		internally or externally, according to pre-defined	
		principles. Each new location is granted an adapta-	
		tion period of four years.	
Integration of environmental protection	2008	Preferred suppliers must provide evidence of a	achieved
in preferred supplier concept		certified environmental management system by the	
		end of 2008.	
Design for Environment (DfE)	2010	Potential for DfE improvement will be identified	in
		systematically as part of a survey of the capability	progress
		maturity of the environmental management sys-	
		tems.	
Products			
Contribution to 25 percent reduction in	2008	New product developments help meet the commit-	achieved
average automobile ${\rm CO_2}$ emissions		ment by ACEA (European Automobile Manufactur-	
		ers Association) to cut vehicle ${\rm CO_2}$ emissions to an	
		average of 140 gpk.	
Reduction in diesel vehicle exhaust	ongoing	By further developing diesel-injection systems	in
emissions		and making other improvements to engine opera-	progress
		tion, Bosch makes a significant contribution to the	
		reduction in emissions. This is complemented by	
		exhaust gas treatment systems for cars and com-	
		mercial vehicles.	
Contribution to halving the annual num-	2010	Introduction of driver assistance systems, increase	in
ber of road deaths in Europe to 25000		in the number of cars equipped with the Electronic	progress
		Stability Program (ESP®), and provision of training	
		courses to illustrate the benefits of ESP®.	
Design for Environment (DfE)	2010	Group-wide introduction of a target group-specific	in
		DfE training program.	progress
Associates			
Globally standardized method for	ongoing	Programs to develop competence are identified for	in
recording the qualification requirements		each individual associate.	progress
of our associates, derived from strategic			
targets			
International education and develop-	ongoing	Selection and development follow globally stand-	in
ment program for our executives		ardized criteria, taking local/country-specific	progress
		requirements into consideration.	

Target	Date	Remarks	Status
Regular global associate survey every	2009	Need for action identified in 2007 associate sur-	in
two years		vey. Necessary programs are derived from this and	progress
		tackled deliberately on every level of the hierarchy.	
Greater share of national executives in	long term	Our HR goal for all units of the Bosch Group is to	in
growth countries		have an international pool of managers. Most of	progress
		our executives should be natives of the country in	
		which they work.	
More equal opportunity, and increase in	ongoing	In all our areas of business, we actively endeavor	in
share of women executives		to hire and promote qualified women. With various	progress
		schemes, we try to interest young women in par-	
		ticular in technological careers.	
Training on compliance issues for all	2010	We inform all our associates worldwide about com-	new
executives and especially sensitive units		pliance. For some associates, we have introduced	
		a mandatory training program.	
Environmental protection			
in manufacturing			
Investigate and, if necessary, remedy	2010	410 sites have been classified as potentially con-	in
residual contamination at all manufac-		taminated by residual pollution. At 90 sites, any	progress
turing sites		outstanding investigations are carried out accord-	
		ing to a binding milestone plan. Remediation is	
		carried out as required. Each new location is	
		granted a transition period of two years.	
Increase in resource efficiency (energy,	2010	The main developments are presented by means of	in
water, and waste)		a charting tool in the internet. Locations' individual	progress
		targets still have to be integrated.	
Restructuring of emergency control	2008	Restructure emergency and crisis management to	not
organization		prepare systematically for dealing with damaging	achieved
		events (business continuity strategies).	
Reduction of CO ₂ emissions	2020	Locations' ${\rm CO_2}$ emissions to be reduced by a total	in
		of 20 percent worldwide as a result of measures to	progress
		improve energy efficiency.	

Report on progress in applying the principles of the Global Compact

Since 2004, the Bosch Group has been a member of the United Nations Global Compact. We support the ten principles of the Global Compact and, in compliance with Bosch values, use our international network in order to set higher standards in human and workers' rights, as well as in environmental protection and the fight against corruption. The following table provides a survey of the measures and management

systems Bosch uses to apply the ten principles of the Global Compact, as well as of the results we were able to achieve in the reporting period.

In 2008, we again focused on expanding our business areas and research in the area of products that protect the environment and conserve resources, as well as on extending our compliance system.

	Systems	Actions in 2007/2008
Principle 1:		
Supporting and respecting	Basic principles of social responsibility (p. 21),	Joined Charter of Diversity (p. 51)
human rights	Purchasing and logistics guidelines (p. 20)	
Principle 2:		
No complicity in human	Basic principles of social responsibility (p. 21),	
rights abuses	Purchasing and logistics guidelines (p. 20)	
Principle 3:		
Uphold freedom of associa-	Central works council,	Works council meeting,
tion	Europe Committee of Works Councils (p. 53)	Report of central works council
Principle 4:		
Elimination of all forms of	Basic principles of social responsibility (p. 21),	
forced and compulsory labor	Purchasing and logistics guidelines (p. 20)	
Principle 5:		
Abolition of child labor	Basic principles of social responsibility (p. 21),	
	Purchasing and logistics guidelines (p. 20)	
Principle 6:		
Elimination of discrimination	Basic principles of social responsibility (p. 21)	Employment opportunities for the
		disadvantaged (p. 60 / internet)
Principle 7:		
Precautionary environmental	Principles of occupational safety and environ-	Certification of locations to ISO 14001,
protection	mental protection	Exchange of information about HSE (p. 19)
	Organization of health, safety, and environmen-	
	tal protection (p. 19)	
Principle 8:		
Initiatives to promote greater	Bosch sustainability program	Developing CO ₂ -free sources of energy (p. 27)
environmental responsibility		Campaign for clean air (India) (p. 28)
Principle 9:		
Diffusion of environmentally	Efficiency potential in the vehicle,	Diesel campaign, start-stop system,
friendly technologies	More solar and geothermal energy,	Expansion of manufacturing capacity for
	Investment in wind power (pp. 25/26)	solar collectors and for gearboxes for wind
21.11.42		turbines (pp. 25/26)
Principle 10:		
Work against corruption	Wider compliance organization,	New code of business conduct,
	Establishment of a compliance committee	Mandatory information and training pro-
	(pp. 20/21)	gram for all associates (pp. 20/21)

Publishing details

Published by

Robert Bosch GmbH Postfach 10 60 50 D-70049 Stuttgart Germany

Corporate Communications – Corporate Citizenship (C/CCC) Director: Dr. Sabine Lutz sabine.lutz@de.bosch.com Phone +49 711 811-6241 Fax +49 711 811-7082

Inquiries may also be addressed to: Corporate Department for Environmental and Fire Protection, Safety (C/PS) Bernhard Schwager bernhard.schwager@de.bosch.com Phone +49 711 811-48930 Fax +49 711 811-7083

Concept and text

akzente kommunikation und beratung gmbh, Munich

Paper

Scheufelen BVS matt; this paper is certified in accordance with the regulations of the PEFC – program for the endorsement of forest certification schemes.

Additional information about the company can be found in the Annual Report 2008, in the brochure "Bosch today," or in the internet at www.bosch.com csr.bosch.com

The above brochures are also available in German. They can be ordered by email from: bosch@infoscan-sinsheim.de

Cover picture



In Feuerbach near Stuttgart, Germany, Bosch apprentices show children how technology works. The project "Early childhood education and care – new departures in education" was awarded the Education and Training 2007 initiative prize by the Otto Wolff Foundation and the German Chamber of Commerce and Industry (DIHK).

Robert Bosch GmbH

Postfach 10 60 50 70049 Stuttgart Germany Phone +49 711 811-0 Fax +49 711 811-6630 www.bosch.com

Printed in Germany